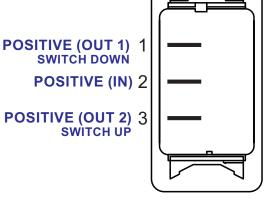
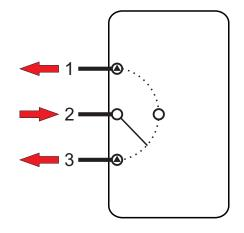


(ON)-OFF-(ON) V8D1-S00B

TERMINALS

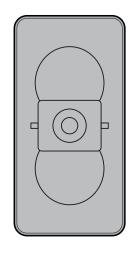
POSITIVE (OUT 2) 3 SWITCH UP

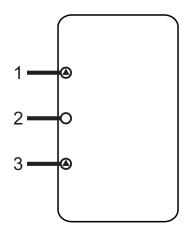




CIRCUIT DIAGRAM

LAMPS





CIRCUIT DIAGRAM

www.NewWireMarine.com

KEY



INDEPENDENT INCANDESCENT LAMP (WHITE)

DEPENDENT LED LAMP (RED)

INDEPENDENT LED LAMP (RED)

- LOAD CURRENT IN/OUT
- INDEPENDENT LAMP TRIGGER
- **NEGATIVE RETURN CURRENT**
- (ON) MOMENTARY CIRCUIT

