

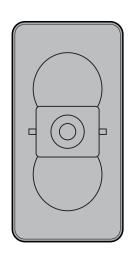
(ON)-OFF-(ON) VLD1-S00B

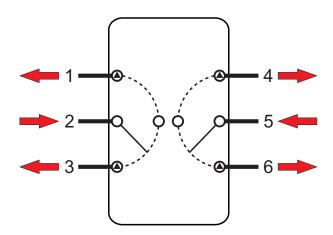
TERMINALS

POSITIVE (OUT 1) 1 SWITCH DOWN POSITIVE (IN) 2 POSITIVE (OUT 2) 3 SWITCH UP

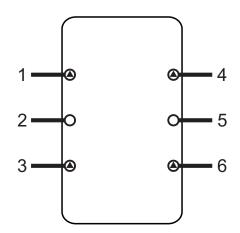
- **POSITIVE (OUT 1) SWITCH DOWN**
- 5 POSITIVE (IN)
- **POSITIVE (OUT 2) SWITCH UP**

LAMPS





CIRCUIT DIAGRAM



CIRCUIT DIAGRAM

www.NewWireMarine.com

KEY



DEPENDENT INCANDESCENT LAMP (WHITE)



INDEPENDENT INCANDESCENT LAMP (WHITE)



DEPENDENT LED LAMP (RED)



INDEPENDENT LED LAMP (RED)



LOAD CURRENT IN/OUT



INDEPENDENT LAMP TRIGGER



NEGATIVE RETURN CURRENT



(ON) MOMENTARY CIRCUIT



MOMENTARY CIRCUIT